# Modification Bulletin

**PAGE: 1/1** 

Model: Bellini-C3 N	/lulti Bypass Tray (ALEUTIAN	ate: 18-Ma	r-08	No.: MB833001		
Modified Article:	Cover: Connecting	Prepared	by: S. Ish	izu		
From: 2nd Tech. Si	upport Sec. Service Support	Dept.				
Reason for	☐ Parts catalog correction	☐ Vendor	cha	ange		
Modification:	☐ To facilitate assembly	e reliability	☐ To me	et standards		
	☐ Part standardization	afety	(	)		

Old part number	New part number	Description	Q'ty	Int	Page	Index	Note
B5121250	B8331250	Cover: Connecting	1	0/0	3	2	

**Change:** The shape of the cover was changed (the opening in the cover was removed). **Reason:** To conform to the design of future models that do not have an ADF.

# Modification Bulletin

**PAGE: 1/1** 

Model: Bellini-C3 N	Multi Bypass Tray (ALEUTIA	ate: 15-Ma	y-08	No.: MB833002		
Modified Article:	Feed Guide Plate	Prepared	by: S. Ish	iizu		
From: 2nd Tech. S	upport Sec. Service Support	Dept.				
Reason for	☐ Parts catalog correction	☐ Vendor	cha	ange	Other	
Modification:	☐ To facilitate assembly	e reliability	☐ To me	et standards		
	☐ Part standardization	afety	(	)		

Old part number	New part number	Description	Int	Page	Index	Note
B8342531	B8332531	Feed Guide Plate	X/O	11	2	

**Change:** The shape of the guide plate was changed. **Reason:** To further improve paper pick-up/paper feed performance.

# Modification Bulletin

**PAGE: 1/1** 

Model: Bellini-C3 N	/lulti Bypass Tray (ALEUTIAใ	ate: 24-Jul-	-08	No.: MB833003			
Modified Article:	Stay: Feed: Peen	Prepared	by: S. Ish	iizu			
From: 2nd Tech. S	upport Sec. Service Support	Dept.					
Reason for	☐ Parts catalog correction	☐ Vendor	cha	ange	Other		
Modification:	☐ To facilitate assembly	e reliability	☐ To me	et standards			
	□ Part standardization	afety	(	)			

Old part number	New part number	Description	Q'ty	Int	Page	Index	Note
B8322571	B8322569	Stay: Feed: Peen	1	0/0	9	2	

Change/ Reason: Parts standardization with the next model.

Model: Bellini-C3 N	Multi Bypass Tray (ALEUTIAN	ate: 17-Aug	g-08	No.: MB833004		
Modified Article:	Paper feed unit			Prepared	by: K. Ts	utsui
From: PPBG QA&	Service Planning Center					
Reason for	☐ Parts catalog correction	☐ Vendor	ch	ange		
Modification:	☐ To facilitate assembly	☐ To impr	OV	e reliability	☐ To me	et standards
oaoaao	☐ Part standardization	☐ Product	t Sa	afety	(	)

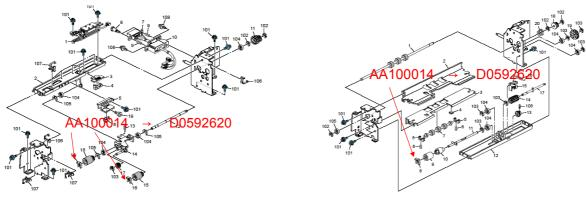
Old part number	New part number	Description	Q'ty	Int	Page	Index	Note
AA100014 AA100014 0454006Q	D0592620 D0592620 B2342390	Retaining Ring C – Separate Retaining Ring C - Separate Tapping:Screw:4×6 Flanged Hexagonal Head Bolt 4×8	2→2 1→1 10→9 0→1	×/0 ×/0 ×/0 ×/0	9 11 9 9	16 8 101 101	

**Change:** The parts type and the numbers

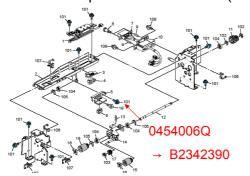
1. AA100014 → D0592620

These will be replaced on AF030080 (Paper feed roller: Pick up),
AF031081 (Paper feed roller: Feed: Manualfeed),

AF032080 (Paper feed roller: Separate)



2. One 0454006Q will be replaced by B2342390. This will be replaced on B8332576 (Paper Feed Sensor Bracket).



Reason: To enable use of TCRU parts



# Modification Bulletin

**PAGE: 2/2** 

Model: Bellini-C3 Multi Bypass Tray (ALEUTIAN-B)

Date: 17-Aug-08

No.: MB833004

#### **RCL (Japan) Production**

MODEL NAME	V/Hz	DESTINATION	CODE	SERIAL NUMBER
Multi Bypass Tray BY5000	24V(from main frame)	USA	B833-17	L6080800001
Multi Bypass Tray BY5000	24V(from main frame)	EU	B833-26	Undecided

# Modification Bulletin

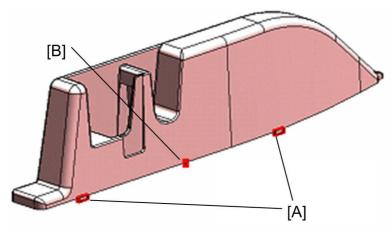
**PAGE: 1/1** 

Model: Bellini-C3	Multi Bypass Tray (ALEUTIAI	N-B)	Da	ate: 17-Feb	-09	No.: MB833005	
Modified Article:	SIDE FENCE:FRONT:ASS'Y	Prepared	by: T.Tad	lokoro			
From: PPBG QA/S	ervice Planning Dept.						
Reason for	☐ Parts catalog correction	☐ Vendor	cha	ange	Other		
Modification:	☐ To facilitate assembly	ove	ereliability	☐ To mee	et standards		
	☐ Part standardization	☐ Product	Sa	afety	(	)	

Old part number	New part number	Description	Q'ty	Int	Page	Index	Note
B8332680	B8332780	SIDE FENCE: FRONT: ASS'Y	1	X/O	4	1	

#### Change:

The two projections [A] on the front side fence were deleted and the rib on the front side fence was cut 1 mm.



#### Reason:

To improve the movable range of the side fences.



# **Part Change Information List**

Date: September 30, 2010

													_	
Model	Code	PCII Nr	PCIL	Old part	New part	Description	Old Q'tv	New Q'tv Int	3DPC	Page Index Set Set Int	RTB	Note	Ref Nr	ECN Nr.
Model	Code		Correction	number	number	Description	Old Q ty	New City III	JDI O	rage index Set Set int	шь	Note	Hel. IVI.	LOIVINI.
Katana-C1 Multi Bypass Tray BY5000	B833	201009		B8332667	B8332767 SHAFT:RISE:PRESS FIT		1	1 0/0		15 4			V1001200	

#### **Part Change Information List**

Date: March 31, 2011

Model	Code	PCIL Nr.	PCIL Correcti on	Old part number	New part number	Description	Old Q'ty	New Q'ty	Int	3DPC	Page	Index	Set	Set Int	RTB	Note	Ref. Nr.	ECN Nr.
Katana-C1 Multi Bypass Tray BY5000	B833	201103		B8335170	B8332650	PUSH SWITCH:ASS'Y	1	1	0/0		7	2	Α		RB833001		V1001811	10060629
Katana-C1 Multi Bypass Tray BY5000	B833	201103			B8335314	HARNESS:ASS'Y		1			7	17			RB833001		V1002777	10060629

## **Part Change Information List**

Date: August 31, 2011

Model	Code	PCIL Nr.	PCIL Correction	Old part number	New part number	Description	Old Q't	y New Q'ty	Int	3DPC	Page	Index	Set	Set Int	RTB	Note	Ref. Nr.	ECN Nr.
Katana-C1 Multi Bypass Tray BY5000	B833	201108		AW020160	AW020204	PHOTOINTERRUPTOR:LGRC102		4 3	0/0		15	8					V1101261	11060292
												Ξ						

#### **Part Change Information List**

Date: January 31, 2012

Model	Code PCII Nr PCIL	Old part	New part	Description	Old O'ty	New O't	/ Int	3DPC	Page	Index	Set	Set Int	RTB	Note	Ref. Nr.	ECN Nr.
Model	Code PCIL Nr. Correction	n number	number		Old Gity	New Qt	,	ODIO	i age	IIIdex	OCI	OCT III	1110	14010		
Katana-C1 Multi Bypass Tray BY5000	B833 201112	B8331262	B8331261	COVER:REAR	1		1 X/O		3	8	Α		RB833002		V1103279	10080361
Katana-C1 Multi Bypass Tray BY5000	B833 201112	C4165301	B8335311	HARNESS:DRAWER:PLUG:ASS'Y	1	,	1 X/O		9	7	Α		RB833002		V1103279	10080361
Katana-C1 Multi Bypass Tray BY5000	B833 201112			SIDE PLATE:REAR:DRIVE UNIT	1		1 X/O		15	7	Α		RB833002		V1103279	10080361
Katana-C1 Multi Bypass Tray BY5000	B833 201112	AX040123	B8352520	DC MOTOR:RISING TRAY:ASS'Y:1.9W	1		1 X/O		15	15	Α		RB833002		V1103279	10080361
Katana-C1 Multi Bypass Tray BY5000	B833 201112	B8335303	B8335313	HARNESS:SENSOR:ASS'Y	1		1 X/O		15	18	Α		RB833002		V1103279	10080361
Katana-C1 Multi Bypass Tray BY5000	B833 201112		B8332704	BRACKET:RISING TRAY:PAPER FEED	0		1		15	19	Α		RB833002		V1103279	10080361

#### **Part Change Information List**

Date: February 28, 2013

		PCIL	PCIL	Old part	New part		Old	New					Set				ECN
Model	Code	Number	Correction	number	number	Description	Q'ty	Q'ty	Int	3DPC	Page Ir	ndex Set	Int	RTB	Note	Ref Number	Number
Katana-C1 Multi Bypass Tray BY5000	B833	201302		B8322569	B8322579	STAY:FEED:PEEN	1	1	0/0		9	2				V1300088	12101816

#### **Part Change Information List**

Date: April 26, 2013

	PCIL PCIL	Old part Ne	ew part	Old	d Nev	V				Set				ECN
Model	Code Number Correction	number n	umber Desc	iption Q'ty	ty Q'ty	y Int	3DPC	Page Inde	ex S	et Int	RTB	Note	Ref Number	Number
Katana-C1 Multi Bypass Tray BY5000	B833 201304	B8332629 B8	332639 SHAFT:FEED ROLLER		1	1 0/0		9	12				V1001066	10010634

#### **Part Change Information List**

Date: June 28, 2013

	PCIL	PCIL OR	part New part		Old	New					Se				ECN
Model	Code Number	Correction nu	nber number	Description	Q'ty	Q'ty	Int 3	BDPC	Page I	ndex S	Set Int	RTB	Note	Ref Number	Number
Katana-C1 Multi Bypass Tray BY5000	B833 201306	B83	35170 B8332650	PUSH SWITCH:ASS'Y	1	1 (	0/0		7	2	Α	RB833001		V1300439	·



# **Part Change Information List**

Date: January 31, 2014

		rion part		Old	IACM									
Model Code Po	CIL Number PCIL Correction number	number	Description	Q'ty	Q'ty	Int	3DPC Page	e Inde	ex S	Set Int	RTB	Note	Ref Number	ECN Number
Katana-C1 Multi Bypass Tray BY5000 B833	201401 B8355130	D7125130	PRINTED CIRCUIT BOARD:PAPER SIZE SENSOR:ASS'Y	1	1	O/O		5	10				V1301947	12090603

# **Part Change Information List**

Date: May 12, 2017

Model	Code	PCIL Number	PCIL Correction	Old part number	New part number	Description	Old Q'ty	New Q'ty	Int	3DPC	Page	Index	Set	Set Int	RTB	Note	Ref Number	ECN Number
Katana-C1 Multi Bypass Tray BY5000	B833	201704		B8332671	B8332771	LEVER:RISE:TRAY BOTTOM PLATE	1	1	O/O	N	15	3					V1001066	10010634



# **Part Change Information List**

Date: October 2, 2017

Model	Code	PCIL Number	PCIL Correction	Old part number	New part number	Description	Old Q'ty	New Q'ty	Int	3DPC	Page	Index	Set	Set Int	RTB	Note	Ref Number	ECN Number
Katana-C1 Multi Bypass Tray BY5000	B833	201709		B8322579	D7322579	STAY:FEED:PEEN	1	1	0/0	N	9	2					V1701414	